

edgegp.com

LAST SPACE REMAINING

4,000 SF Available

VILLAGE at the MALL

7606-7654 Mall Road, Florence, KY 41042



Property Details:

- Strong national tenancy in the heart of the Florence retail corridor
- · Locally managed center with low tenant turnover

Retailers in the corridor:

FLORENCE MALL









Costco STAPLES





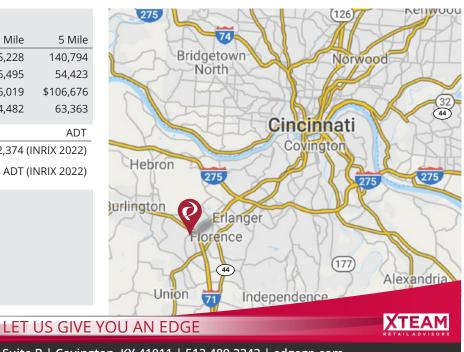




Demographics:			
2023 Estimates	1 Mile	3 Mile	5 Mile
Population	7,040	65,228	140,794
Households	2,890	26,495	54,423
Average Household Income	\$106,781	\$96,019	\$106,676
Total Number of Employees	5,814	34,482	63,363
Traffic Counts:			ADT
Mall Road South of KY 18		22,374 (INRIX 2022)
I-75 / I-71	1	69,324 ADT (INRIX 2022)

Contact: **Zachary Schunn**

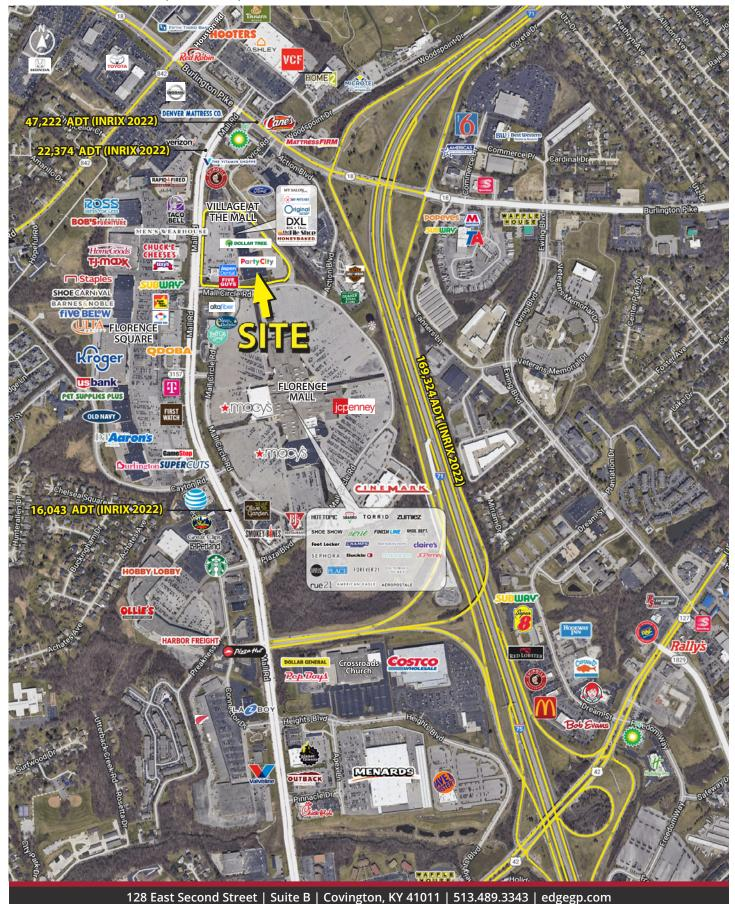
513.489.3343 x5 zschunn@edgegp.com



128 East Second Street | Suite B | Covington, KY 41011 | 513.489.3343 | edgegp.com



7606-7654 Mall Road, Florence, KY 41042

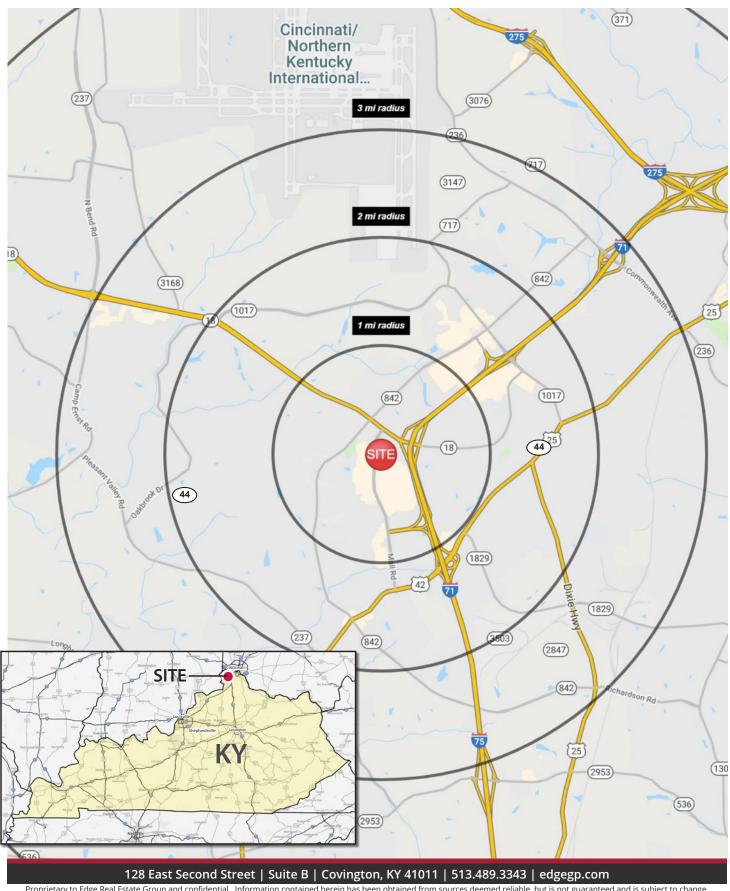




7606-7654 Mall Road, Florence, KY 41042

000-7034	Fiviali Koau, Floreli	CE, KT 410	42
Suite	Tenant	Area	
	A My Salon Suites	5,000 SF	
	B My Pet's Vet	4,950 SF	
7614		10,500 SF	
762		4,000 SF	
7630		3,300 SF	
7634-4		5,873 SF	
764		4,000 SF	
764		18,095 SF	
7654/		27,752 SF	
765	6 Aspen Dental	3,200 SF	
7656 /	A Five Guys	2,500 SF	
7510	6 Chipotle	Outparcel	
750	3 Vitamin Shoppe	3,594 SF	
	TOTAL GLA	92,614 SF	AWAILABLE Original
	Mannan Ref		4,000 SF Party City Pad Pad Pad
₹			MALL ROAD

7606-7654 Mall Road, Florence, KY 41042



7606-7654 Mall Road, Florence, KY 41042

Summary Profile

2010-2020 Census, 2023 Estimates with 2028 Projections Calculated using Weighted Block Centroid from Block Groups



Lat/Lon: 39.0004/-84.6521

7606 Mall Rd Florence, KY 41042	1 mi radius	3 mi radius	5 mi radius
	_		
Population	7.040	OF 222	1 10 70 1
2023 Estimated Population	7,040	65,228	140,794
2028 Projected Population	7,286	68,805	145,776
2020 Census Population	6,812	63,970	138,405
2010 Census Population	6,129	58,596	125,890
Projected Annual Growth 2023 to 2028	0.7%	1.1%	0.7%
Historical Annual Growth 2010 to 2023	1.1%	0.9%	0.9%
2023 Median Age	43.8	37.9	37.3
Households			
2023 Estimated Households	2,890	26,495	54,423
2028 Projected Households	3,124	28,892	57,788
2020 Census Households	2,768	25,641	52,818
2010 Census Households	2,603	23,344	47,940
Projected Annual Growth 2023 to 2028	1.6%	1.8%	1.2%
Historical Annual Growth 2010 to 2023	0.8%	1.0%	1.0%
Race and Ethnicity			
2023 Estimated White	83.9%	84.0%	85.7%
2023 Estimated Black or African American	5.5%	6.5%	5.2%
2023 Estimated Asian or Pacific Islander	4.2%	2.8%	2.9%
2023 Estimated American Indian or Native Alaskan	0.2%	0.3%	0.2%
2023 Estimated Other Races	6.2%	6.5%	6.0%
2023 Estimated Hispanic	6.1%	5.9%	5.3%
Income			
2023 Estimated Average Household Income	\$106,781	\$96,019	\$106,676
2023 Estimated Median Household Income	\$75,275	\$77,694	\$85,535
2023 Estimated Per Capita Income	\$44,160	\$39,085	\$41,308
Education (Age 25+)			
2023 Estimated Elementary (Grade Level 0 to 8)	2.0%	2.3%	2.7%
2023 Estimated Some High School (Grade Level 9 to 11)	7.8%	5.4%	4.2%
2023 Estimated High School Graduate	35.8%	31.9%	29.3%
2023 Estimated Some College	21.2%	21.7%	20.0%
2023 Estimated Associates Degree Only	6.3%	9.4%	9.7%
2023 Estimated Bachelors Degree Only	17.4%	18.3%	21.9%
2023 Estimated Graduate Degree	9.6%	10.9%	12.1%
Business	3.070	10.070	12.170
2023 Estimated Total Businesses	517	2,853	4,991
	5,814	34,482	63,363
2023 Estimated Total Employees			
2023 Estimated Total Employees 2023 Estimated Employee Population per Business	11.2	12.1	12.7

©2023, Sites USA, Chandler, Arizona, 480-491-1112 Demographic Source: Applied Geographic Solutions 4/2023, TIGER Geography - RS1

7606-7654 Mall Road, Florence, KY 41042









Contact: Zachary Schunn 513.489.3343 x5

513.489.3343 x5 zschunn@edgegp.com

128 East Second Street Suite B Covington, KY 41011 513.489.3343 edgegp.com

LET US GIVE YOU AN EDGE

