

4388 - 4490 Indian Ripple Road, Beavercreek, OH 45440

2,400+/- SF Available for LEASE



### **Property Details:**

- · Regional shopping center anchored by At Home
- New junior anchors, On Par Entertainment and Jorge Gurgel Martial Arts Center, opened in 2023
- · Conveniently located directly off I-675
- Across from "The Greene" lifestyle center, which receives 4.7 million annual visitors

### Demographics:

2023 Estimates	1 Mile	3 Mile	5 Mile
Population	8,806	65,547	188,577
Households	4,197	28,895	79,910
Average Household Income	\$82,250	\$102,467	\$114,930
Total Number of Employees	3,668	25,635	56,260

Traffic Counts:	ADT
Indian Ripple Road	42,551 ADT Inrix 2022
I-675 at Indian Ripple Road	74,878 ADT Inrix 2022

# Contact: Zachary Schunn

513.489.3343 x5 zschunn@edgegp.com

### Surrounding retailers include:













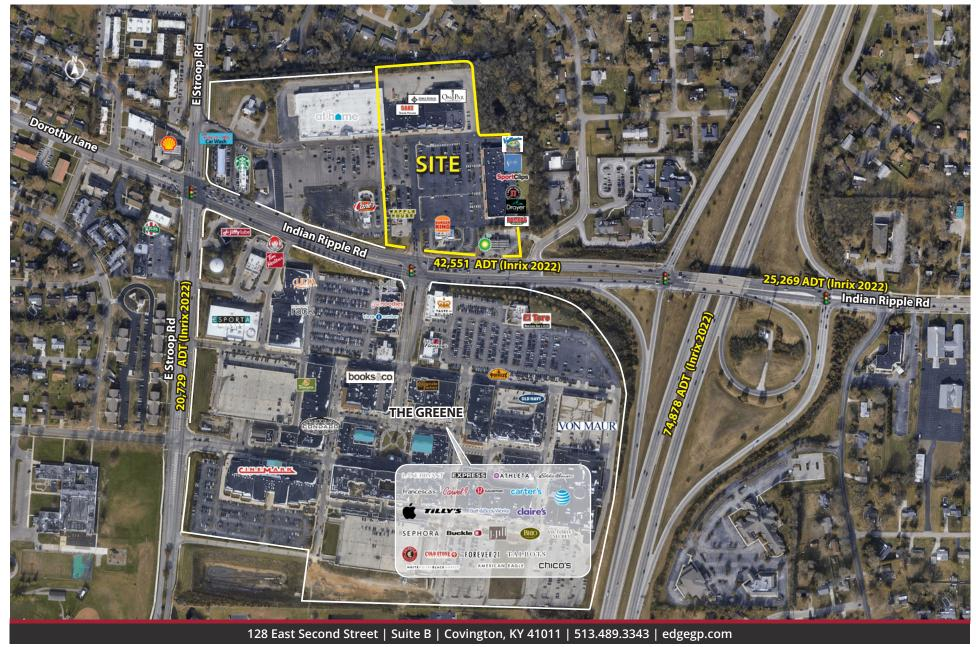








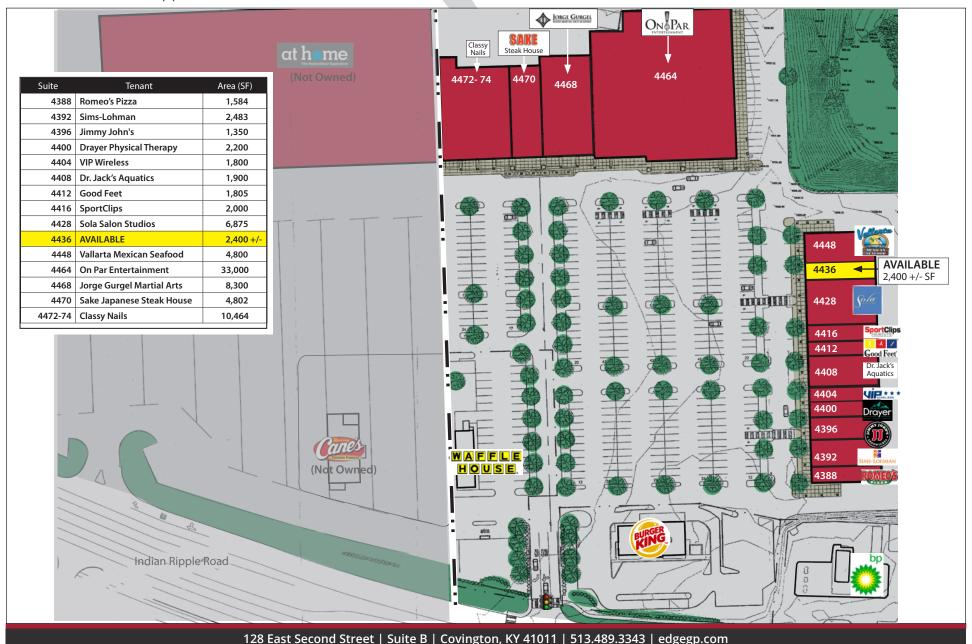
4388 - 4490 Indian Ripple Road, Beavercreek, OH 45440



Proprietary to Edge Real Estate Group and confidential. Information contained herein has been obtained from sources deemed reliable, but is not guaranteed and is subject to change.



4388 - 4490 Indian Ripple Road, Beavercreek, OH 45440





4388 - 4490 Indian Ripple Road, Beavercreek, OH 45440

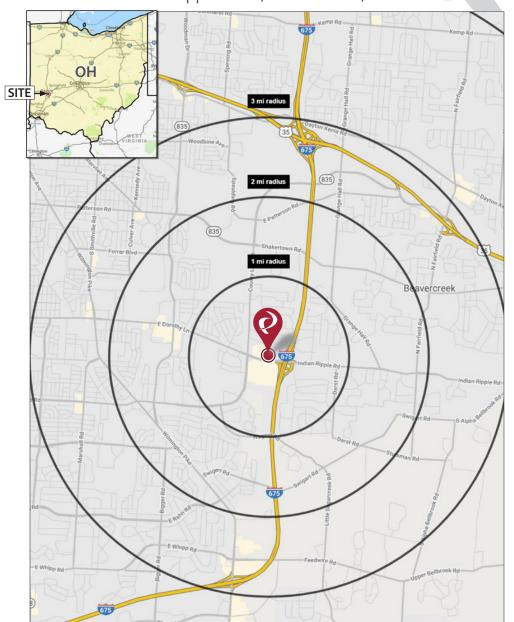






4388 - 4490 Indian Ripple Road, Beavercreek, OH 45440

## Market Map and Demographics



#### **Summary Profile**

2010-2020 Census, 2023 Estimates with 2028 Projections Calculated using Weighted Block Centroid from Block Groups



Lat/Lon: 39.6972/-84.1022

Greene Crossing  Beavercreek, OH	1 mi radius	3 mi radius	5 mi radius
Population			
2023 Estimated Population	8.806	65.547	188.57
2028 Projected Population	9,078	66.637	190,45
2020 Census Population	9,056	65,455	189.21
2010 Census Population	8,925	62,982	182.84
Projected Annual Growth 2023 to 2028	0.6%	0.3%	0.2
Historical Annual Growth 2010 to 2023	-0.1%	0.3%	0.2
2023 Median Age	40.0	41.3	40.
Households	10.0	12.5	-10.
2023 Estimated Households	4,197	28.895	79.91
2028 Projected Households	4,312	28,865	79,27
2020 Census Households	4,097	28,679	79,97
2010 Census Households	4,070	27,587	76,95
Projected Annual Growth 2023 to 2028	0.5%		-0.29
Historical Annual Growth 2010 to 2023	0.2%	0.4%	0.39
Race and Ethnicity			
2023 Estimated White	86.7%	86.3%	82.69
2023 Estimated Black or African American	4.7%	5.9%	6.69
2023 Estimated Asian or Pacific Islander	3.2%	2.8%	5.29
2023 Estimated American Indian or Native Alaskan	0.1%	0.1%	0.20
2023 Estimated Other Races	5.3%	4.9%	5.59
2023 Estimated Hispanic	4.0%	3.4%	4.19
Income			
2023 Estimated Average Household Income	\$82,250	\$102,467	\$114,93
2023 Estimated Median Household Income	\$74,850	\$80,653	\$87,01
2023 Estimated Per Capita Income	\$39,299	\$45,236	\$48,89
Education (Age 25+)			
2023 Estimated Elementary (Grade Level 0 to 8)	1.3%	1.4%	1.79
2023 Estimated Some High School (Grade Level 9 to 11)	5.0%	3.3%	3.69
2023 Estimated High School Graduate	22.3%	22.4%	20.5
2023 Estimated Some College	22.8%	23.2%	22.19
2023 Estimated Associates Degree Only	11.4%	10.8%	9.89
2023 Estimated Bachelors Degree Only	22.5%	22.2%	22.89
2023 Estimated Graduate Degree	14.8%	16.7%	19.59
Business			
2023 Estimated Total Businesses	338	2,009	5,60
2023 Estimated Total Employees	3,668	25,635	56,26
2023 Estimated Employee Population per Business	10.9	12.8	10.
2023 Estimated Residential Population per Business	26.1	32.6	33

128 East Second Street | Suite B | Covington, KY 41011 | 513.489.3343 | edgegp.com

4388 - 4490 Indian Ripple Road, Beavercreek, OH 45440











# Contact: **Zachary Schunn**

513.489.3343 x5 zschunn@edgegp.com

128 East Second Street Suite B Covington, KY 41011 513.489.3343 edgegp.com

LET US GIVE YOU AN EDGE

